<u>Swarm Intelligence</u> Ant Colony Optimization

> Based on slides by Thomas Bäck, which were based on: Marco Dorigo and Thomas Stützle: Ant Colony Optimization. MIT Press, Cambridge, MA, 2004.

Examples of Collective Intelligence in Nature



Termite hill



Nest of wasps





Flocking birds

Bee attack

Swarm Intelligence

- Originated from the study of colonies, or swarms of social organisms
- Collective intelligence arises from interactions among individuals having simple behavioral intelligence
- Each individual in a swarm behaves in a distributed way with a certain information exchange protocol

Communication

- Point-to-point: information between individuals or between an object and an individual is directly transferred
 - direct visual contact, antennation, trophallaxis (food or liquid exchange), chemical contact, ...
- **Broadcast-like**: the signal propagates to some limited extent throughout the environment and/or is made available for a rather short time
 - generic visual detection, use of lateral line in fishes to detect water waves, actual radio broadcast
- Indirect (stigmergy): two individuals interact indirectly when one of them modifies the environment and the other responds to the new environment at a later time
 - pheromone laying/following, post-it, web

Ant Colony Optimisation



What is special about ants?

Ants can perform complex tasks:

nest building, food storage
garbage collection, war *foraging* (to wander in search of food)

There is no management in an ant colony

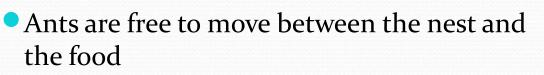
collective intelligence

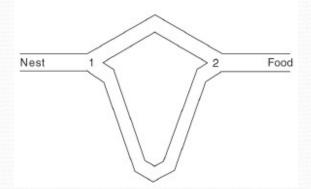
They communicate using pheromones (chemical substances), sound, touch



Double Bridge Experiments

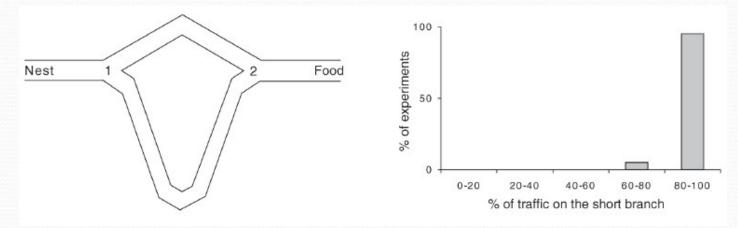
- A study on the pheromone trail-laying and –following behavior of Argentine ants
- A double bridge connects a nest of ants and a food source
- The ratio $r = L_{long} / L_{short}$ between the length of the two branches of the double bridge is varied





 J.L. Deneubourg, S. Aron, S. Goss and J.M. Pasteels (1990). The self-organizing exploratory pattern of the Argentine ant. Journal of Insect Behaviour, 3, 159-168.
 S. Goss, S. Aron, J.L. Deneubourg and J.M. Pasteels (1989). Self-organized shortcuts of the Argentine ant. Naturwissenschaften, 76, 579-581

Double Bridge Experiments



- In most of the trials, almost all the ants select the short branch (exploitation)
- Not all ants use the short branch, but a small percentage may take the longer one (exploration)

Foraging Behavior of

Argentine Ants

- Ants initially explore the area surrounding their nest randomly
- Argentinian ants deposit pheromones everywhere they go
- When choosing their way, ants prefer to follow strong pheromone concentrations
- Pheromones defuse over time

Foraging Behavior of

Argentine Ants

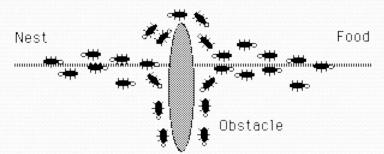
- How do Argentine ants find the shortest path?
 - The ants that take the shortest path arrive at the food source first
 - They return over the path that they took to get there, reinforcing the pheromones they deposited when going to the food source
 - Other ants notice the trail and follow it, reinforcing it further
- Hence, during the "start" of the experiment the advantage that ants on the shortest path had is reinforced

Alternative experiment

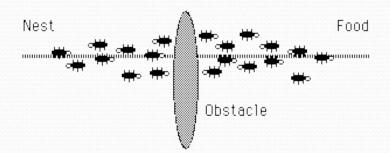
• An obstacle is put in the path of ants



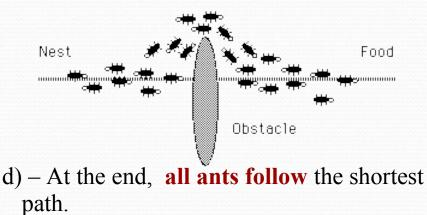
a) - Ants **follow path** between the Nest and the Food Source



c) Ants on the shortest path arrives at the food source first; on the way back they will follow the phero-mones on the shortest path



b) - Ants go around the obstacle following one of two different paths with **equal probability**



Simple Ant Colony Optimisation: Shortest Paths

- Artificial ants going "forward"
 - choose probabilistically the next node on their path, exploiting pheromones
 - do not drop pheromones
 - memorize the path they take
- Artificial ants going "backward"
 - deterministically follow the path they took earlier
 - drop pheromones proportionally to the quality of the path taken earlier

initialize pheromones for each iteration do for k = 1 to number of ants do set out ant k at start node while ant k has not build a solution do choose the next node of the path end while end for update pheromones end for return best solution found

 For an ant located at node v_i the probability p_{ij} of choosing v_j as the next node is:

$$p_{ij}^k = \begin{cases} \frac{(\tau_{ij})^{\alpha}}{\sum_{m \in N_i^k} (\tau_{im})^{\alpha}} & \text{if } j \in N_i^k \\ 0 & \text{if } j \notin N_i^k \end{cases}$$
 where

τ_{ij} is the amount of pheromones on edge *i* → *j N_i^k* is the set of neighbors of node *i* not visited by ant *k* yet (tabu list)

• Change in pheromone for an ant k on edge i \rightarrow j

$$\Delta \tau_{ij}^k = \begin{cases} Q/L_k & \text{if } (i,j) \in T_k \\ 0 & \text{otherwise} \end{cases}$$

where:

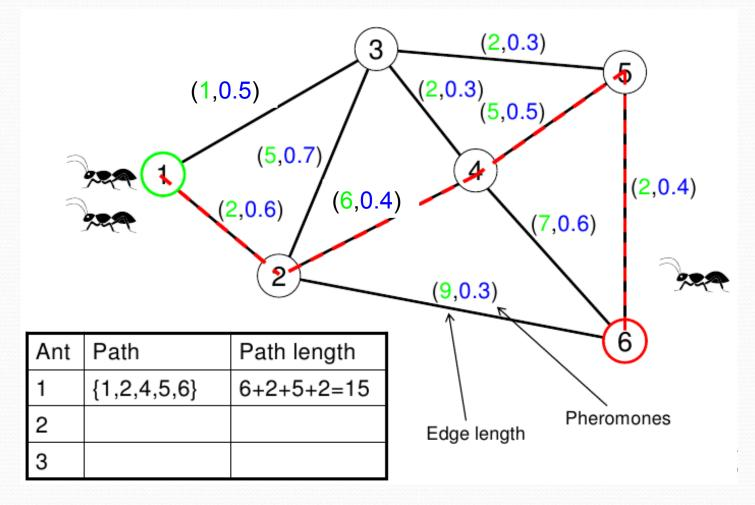
- Q : a heuristic parameter
- T_k : the path traversed by ant k
- L_k : the length of T_k calculated as the sum of all lengths of edges in T_k

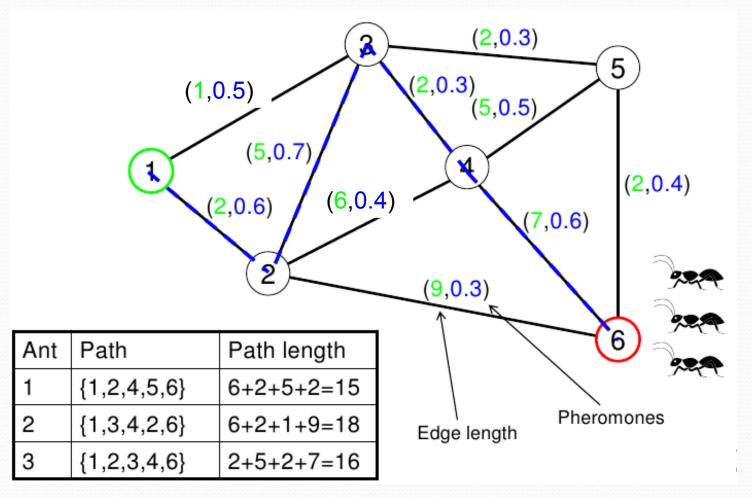
• Pheromone update on an edge $i \rightarrow j$

$$\tau_{ij} = (1-\rho)\tau_{ij} + \sum_{k=0}^{\infty} \Delta \tau_{ij}^k$$

with

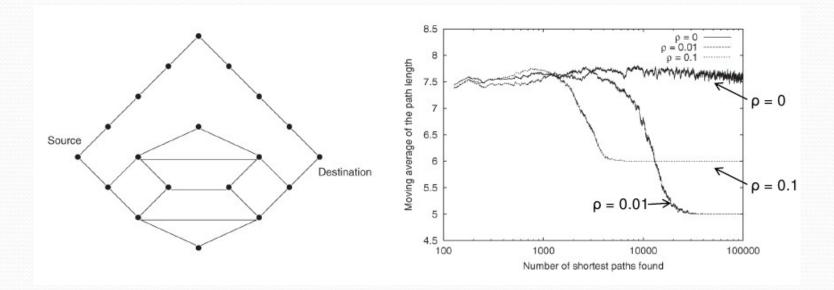
• ρ : the evaporation rate of the old pheromone





$Q = 1, \rho = 0.1$

	τ_{old}	$\Delta \tau_{ij}^{1}$	$\Delta \tau_{ij}^{2}$	$\Delta \tau_{ij}^{\ 3}$	$\Delta \tau_{ij}$	τ _{new}
(1,2)	0.6	1/15	0	1/16	1/15 + 1/16 ≈ 0.129	0.6 * 0.9 + 0.129 = 0.669
(1,3)	0.5	0	1/18	0	1/18 ≈ 0.055	0.5 * 0.9 + 0.055 = 0.505
(2,3)	0.7	0	0	1/16	1/16 ≈ 0.063	0.7 * 0.9 + 0.063 = 0.693
(2,4)	0.4	1/15	1/18	0	1/15 + 1/18 ≈ 0.122	0.4 * 0.9 + 0.122 = 0.482
(2,6)	0.3	0	1/18	0	1/18 ≈ 0.055	0.3 * 0.9 + 0.055 = 0.325
(3,4)	0.3	0	1/18	1/16	1/18 + 1/16 ≈ 0.118	0.3 * 0.9 + 0.118 = 0.388
(3,5)	0.3	0	0	0	0	0.3 * 0.9 + 0 = 0.27
(4,5)	0.5	1/15	0	0	1/15 ≈ 0.067	0.5 * 0.9 + 0.067 = 0.517
(4,6)	0.6	0	0	1/16	1/16 ≈ 0.063	0.6 * 0.9 + 0.063 = 0.603
(5,6)	0.4	1/15	0	0	1/15 ≈ 0.067	0.4 * 0.9 + 0.067 = 0.427



- Low ρ → low evaporation → slow convergence, "old" paths continue to be traversed instead of searching new ones
- High ρ → high evaporation → very fast convergence, but due to limited memory no drive to explore variations of a good path

Ant Systems for the Traveling Salesman Problem

 The first ACO algorithm proposed by Dorigo et al. in 1991

procedure Ant System for TSP Pheromone Initialization while (not terminate) do for i = 1 to k do Tour Construction end Update Pheromones end end

Ants for TSP

 For an ant located at node v_i the probability p_{ij} of choosing v_j as the next node is:

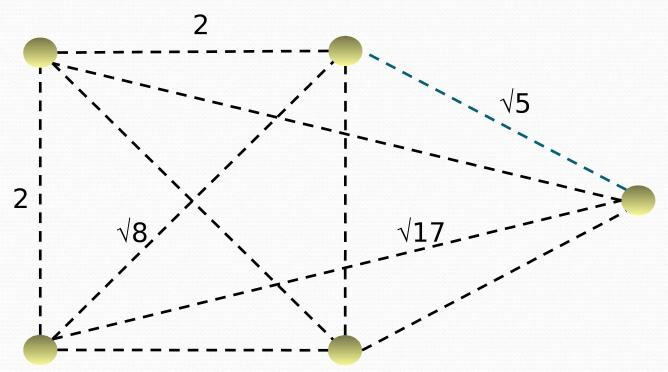
$$p_{ij}^{k} = \begin{cases} \frac{(\tau_{ij})^{\alpha} (\eta_{ij})^{\beta}}{\sum_{m \in N_{i}^{k}} (\tau_{im})^{\alpha} (\eta_{ij})^{\beta}} & \text{if } j \in N_{i}^{k} \\ 0 & \text{if } j \notin N_{i}^{k} \end{cases}$$

where

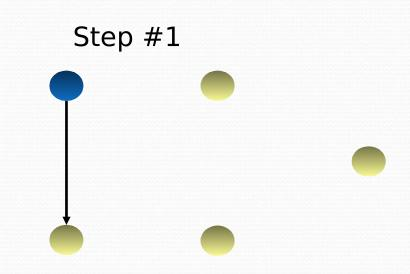
- τ_{ij} is the amount of pheromones on edge $i \rightarrow j$
- N_i^k is the set of neighbors of node *i* not visited by ant *k* yet (tabu list)
- η_{ij} is the heuristic desirability of the edge (i.e. 1 / distance between nodes)

Traveling Salesman Problem

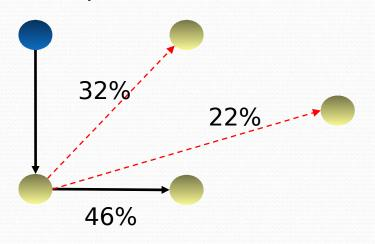
- n cities (5)
- Number of possible paths: (n-1)! / 2

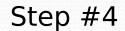


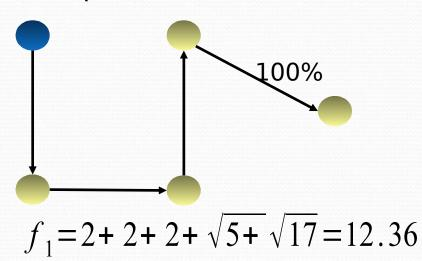
- All paths have the same pheromone intensity τ_o=0.5
- Pheromone trail and heuristic information have the same weight $\alpha = 1$, $\beta = 1$, $\rho=0.1$
- An ant is randomly placed
- The probability to choose is, in this case, based only on heuristic information
 - P12=31%
 - P13=16%
 - P14=22%
 - P15=31%
- Ant m = 1 chooses node 5

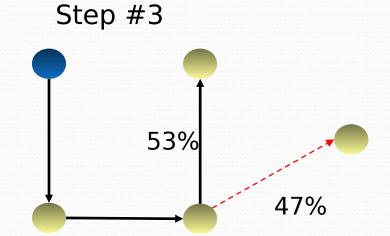


Step #2

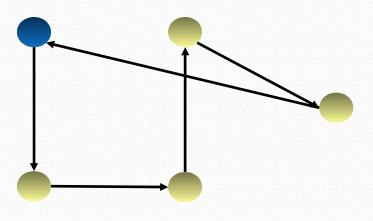




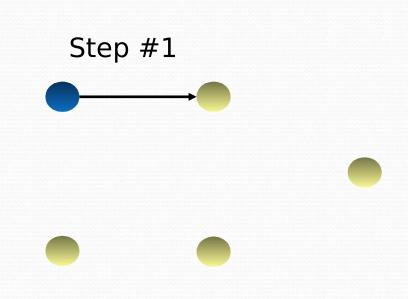




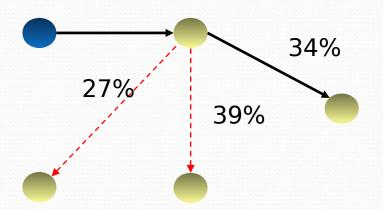
Step #5




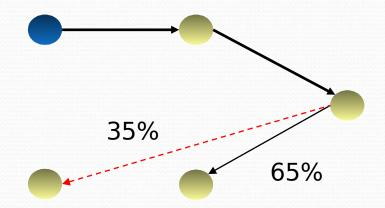
- All paths have the same pheromone intensity τ₀=0.5
- Pheromone trail and heuristic information have the same weight $\alpha = 1$, $\beta = 1$, $\rho=0.1$
- An ant is randomly placed
- The probability to choose is, in this case, based only on heuristic information
 - P12=31%
 - P13=16%
 - P14=22%
 - P15=31%
- Ant m = 2 chooses node 2




Step #2

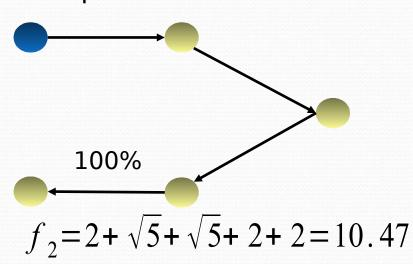


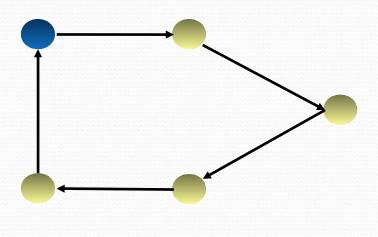






Step #5

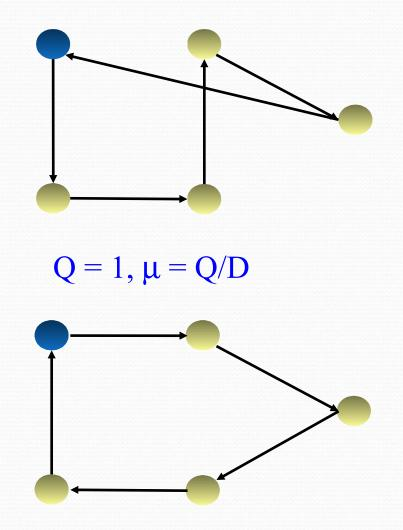




Iteration i=1, Pheromone Update

The final solution of ant m=1 is D=12.36. The reinforcement produced by this ant m=1 is 0,081.

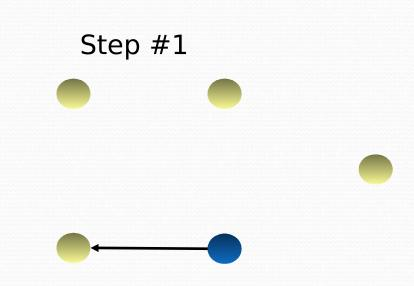
The final solution of ant m=2 is D=10,47. The reinforcement produced by ant m=2 is 0,095!

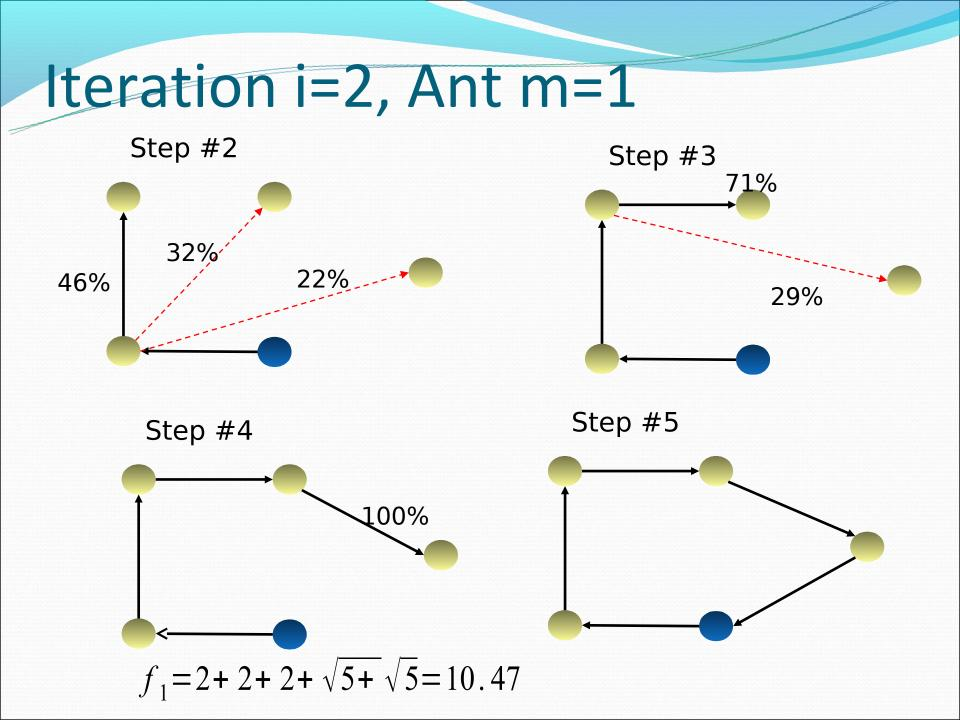


Updating Pheromone Matrix

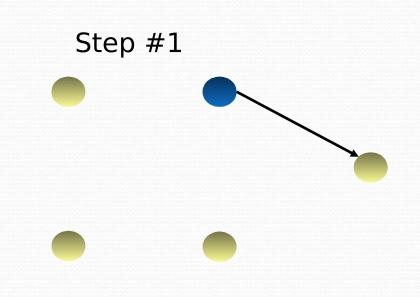
• Update the pheromones on all edges by:

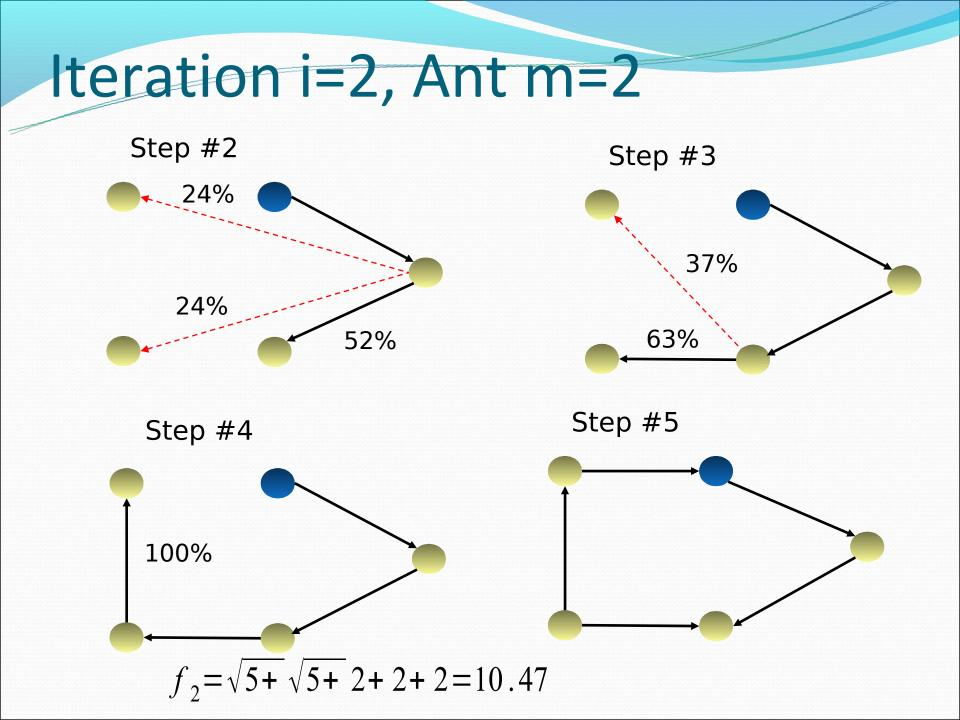
- The pheromone trails have different intensities
- Pheromone trail and heuristic information have the same weight $\alpha = 1$, $\beta = 1$, $\rho=0.1$
- An ant is randomly placed
- The probability to choose is
 - P41=19%
 - P42=26%
 - P43=23%
 - P45=32%
- Ant m = 1 chooses node 5





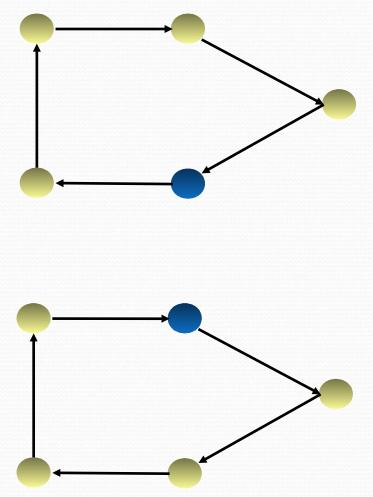
- The pheromone trails have different intensities
- Pheromone trail and heuristic information have the same weight $\alpha = 1$, $\beta = 1$, $\rho=0.1$
- An ant is randomly placed
- The probability to choose is
 - P21=26%
 - P23=29%
 - P24=26%
 - P25=19%
- Ant m = 2 chooses node 3





Iteration i=2, Pheromone Update

 The final solution of ant m=1 and m=2 is D=10,47. The reinforcement produced by each ant is 0,095!



Updating Pheromone Matrix

Considering the pheromone dropped by every ant

	0.45	0.55	0.45	0.45	0.53		0	0.095	0	0	0		0	0.095	0	0	0
$\tau(l+1) =$						$\times (1-\rho)$ +									0.095		
	0.53	0.45	0.45	0.55	0.45		0	0	0	0.095	0	+	0	0	0	0.095	0
	0.45	0.53	0.45	0.45	0.55		0	0	0	0	00.95		0	0	0	0	00.95
	0.55	0.45	0.45	0.53	0.45		0.095	0	0	0	0		0.095	0	0	0	0

ACO General Framework

Initialize pheromones

while termination conditions not met do

Construct ant solutions based on the pheromones

Update pheromones

Perform daemon actions (optional)

end while

Additional local search to improve solutions often necessary

Elitist Ant Systems

Modification of the ant system in which the best-so-far solution is reinforced additionally:

$$\tau_{ij} = (1-\rho)\tau_{ij} + \sum_{k=0}^{m} \Delta \tau_{ij}^k + e \cdot \Delta \tau_{ij}^{bs}$$

With

- *bs*: the best solution found till now
- *e*: parameter for the contribution of the best solution

Example:

Bankruptcy Prediction

- Bankruptcy prediction is a classification problem: find a classification rule that will separate firms that will go bankrupt from those that will not
- The set of attributes is usually a set of financial variables
- Most successful breakthrough in BP by Altman, 1968

Bankruptcy Prediction

 Altman selected in first instance 5 variables out of a list of 22 financial variables.

X₁: Working Capital / Total Assets
X₂: Retained Earnings / Total Assets
X₃: EBIT / Total Assets
X₄: MV of Equity / BV of Debt
X₅: Sales / Total Assets

 $Z = .012X_1 + .014X_2 + .033X_3 + .006X_4 + .999X_5$



Altman's Data

 The dataset used by Altman consisted of 66 companies, 33 bankrupt (B) and 33 non bankrupt (NB)

Bankrupt

- Asset size between 0.6 mil. and 25.9 mil.
- Filed for bankruptcy between
 1946 1965
- Using data for the 5 variables from 1 year before filing for bankruptcy

Non-Bankrupt

- Asset size between 1 mil. and 25 mil.
- Still in existence in 1966

Formalisation as Discrete Optimisation Problem

- For each variable (attribute) in the analysis, we generate cutpoints to discretise the data
- All possible cutpoints for a variable Xi are obtained by dividing the interval [min(i), max(i)] into a fixed number of smaller intervals
 - \rightarrow For each variable *i* we have cutpoints *j*, θ_{ij}
- For each variable *i* we have to choose one θ_{ij}

Formalisation as

Discrete Optimisation Problem

- Evaluation of a choice of cutpoints:
 - we predict bankruptcy for a firm *k* with attributes

$$\xi_1^k, \dots \xi_n^k$$

if $\xi_1^k \le \theta_{1c(1)} \land \dots \land \xi_1^k \le \theta_{nc(n)}$

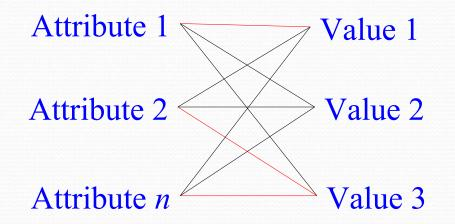
where c(i) is the cutpoint chosen for attribute *i*

 quality of a solution: the error of this choice of cutpoints on the training data

Ant Optimisation

Representation

 We can see assignments as a choice of edges in a bipartite graph → update pheromones for each edge



Ant Optimisation

Representation

Pheromone update for ant k

$$\Delta_{ij}^k = \begin{cases} A & \text{if } c(i) = j \\ 0 & \text{otherwise} \end{cases}$$

where *A* is the the number of correctly predicted training examples

 Ants search for solutions by choosing the cutpoint for each variable in a fixed order

Ant Optimisation

Representation

- Define a (heuristic) distance to each cutpoint for the next variable:
 - η_{ij} = accuracy when only using attributes *i*-1 and *i* with cut points *c*(*i*-1) and *j*
 - → large value is more promising

Otherwise equal to ant systems for the TSP

Experiments

- We employ 2 datasets:
 - The Altman dataset
 - A custom dataset consisting of:
 - 110 firms (55 B and 55 NB)
 - The firms filed for bankruptcy between 1998 and 2004
 - Asset size lower than 1 billion when filing for bankruptcy
 - Using data 2 years prior to bankruptcy
 - The NB set contains firms still 'alive' in 2005

Experiments

- The parameters used:
 - $\alpha = 1$
 - $\beta = 1$
 - ρ = 0.5
 - 30 ants on the Altman dataset, 40 on the second
 - Different experiments have been performed, using the whole dataset or dividing the latter in a training and test subset.
- Comparison with *multiple discriminant analysis*, used by Altman and the most popular method

Results

type 1 err.	type 2 err.	hitrate	st. dev.	min.	max.
2.8 (8.5%)	1.6 (4.8%)	93.3%	1.06	92.4%	95.5%
2.0 (6.1%)	1.0 (3.0%)	95.5%	N/A	N/A	N/A

TABLE I

RESULTS OBTAINED WITH THE COMPLETE DATA SET 1, THE FIRST ROW USING THE AA, THE SECOND ROW USING MDA.

type 1 err.	type 2 err.	hitrate	st. dev.	min.	max.
11.4 (20.7%)	3.7 (6.7%)	86.3%	0.9	85.5%	87.3%
12.0 (21.8%)	10.0 (18.2%)	80.0%	N/A	N/A	N/A

TABLE III

RESULTS OBTAINED WITH THE COMPLETE DATA SET 2, THE FIRST ROW USING THE AA, THE SECOND ROW USING MDA.

Results

	TRAINING SET	TEST SET
AA	95.2%	90.8%
MDA	97.6%	95.8%

TABLE II

Results with data set 1, using a separate training and test set.

	TRAINING SET	TEST SET
AA	87.1%	81.0%
MDA	77.1%	70.0%

TABLE IV

Results with data set 2, using a separate training and test set.

Results

train 1	test 1	train 2	test 2	train 3	test 3
86.9%	79.5%	88.3%	76.5%	85.7%	76.0%
77.1%	72.7%	81.4%	80.0%	92.9%	72.5%

TABLE V

Results of the extra experiments with data set 2, the first row with the AA, the second row with MDA.